### TRAUMA IN SANTA CRUZ COUNTY - 2006

# Executive Summary of Santa Cruz EMS CQI Meeting - Annual Trauma Review Kent Benedict, MD, FACEP EMS Medical Director, Santa Cruz County EMS

### September 5, 2007

On June 4, 2007 Santa Cruz County Emergency Medical Services (EMS) hosted the annual Trauma Review as a special Continuous Quality Improvement (CQI) Meeting. This meeting was attended by the regular Santa Cruz Prehospital Advisory Committee members, representatives from our two local hospitals, the three Santa Clara County Trauma Centers, both air ambulance services, the local ground ambulance provider, representatives from the local fire-based paramedics, and representatives from Santa Cruz EMS, Santa Clara EMS, San Mateo EMS, and San Benito EMS.

### Overview

For the calendar year 2006, the prehospital system (EMS) of Santa Cruz County responded to 9,737 individuals. Patients were divided broadly into two categories – 'medical' and 'trauma'. The 'medical' patients included 6,869 who had chief complaints such as cardiac failure, respiratory distress, seizures, etc. The 2,868 patients categorized as 'trauma' included everything from minor lacerations and fractures up to major multiple trauma from motor vehicle crashes, assaults, stabbings, gunshot wounds, falls, etc.

The focus of our Trauma Review was the 2,868 trauma patients and a detailed analysis of 281 trauma victims with full hospital outcome data who had been transported directly from the field to Trauma Centers in Santa Clara County. We also analyzed 79 trauma victims with full hospital outcome data who were admitted to Dominican Hospital.

At the Trauma Review we reviewed the Multiple Casualty Incident of 1/29/07. Clinical presentations were made by field paramedic personnel, air ambulance flight nurses, local hospital emergency department physicians, and the Santa Clara Trauma Centers.

### Methodology

Our methodology has remained the same as previous years.

#### Sources of Data:

EMS data is based on the WebPCR records completed by paramedics. The data is required to be entered within 24 hours of the patient encounter. There are 414 data fields on each PCR and most of the fields are auto-populated. The system is "live" 97% of the time.

CALSTAR and LifeFlight fax their patient care records within 24 hours of patient transport. In addition, CALSTAR sends a monthly report of all transports.

Once the WebPCR and air transport records are matched by the EMS Data
Analyst the 3 Trauma Centers are contacted in order to obtain the clinical outcome data.

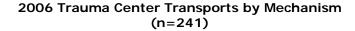
Dominican Hospital sends a monthly report of trauma admissions which were transported by EMS.

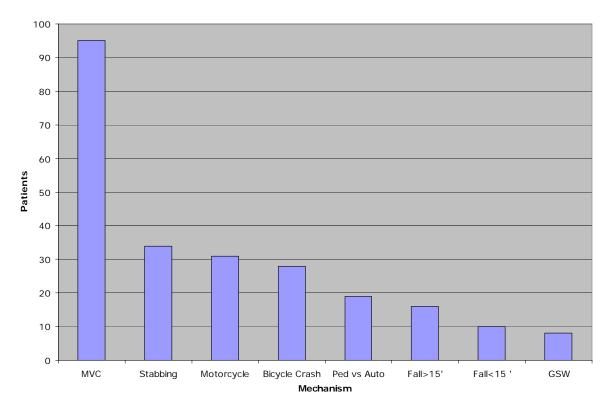
### Data Analysis:

The EMS Data Analyst and the EMS Medical Director review all cases transported to the Trauma Centers where full outcome data is available. Clinical outcome data is used to determine the appropriateness of triage decisions and the issues of overand under-triage. Transport data and hospital destination data is also analyzed. The EMS Medical Director reviews the data submitted by Dominican Hospital.

### Mechanisms of Injury

The most frequent mechanisms of injury resulting in Major Trauma Victims who are transported directly to Trauma Centers are as follows:



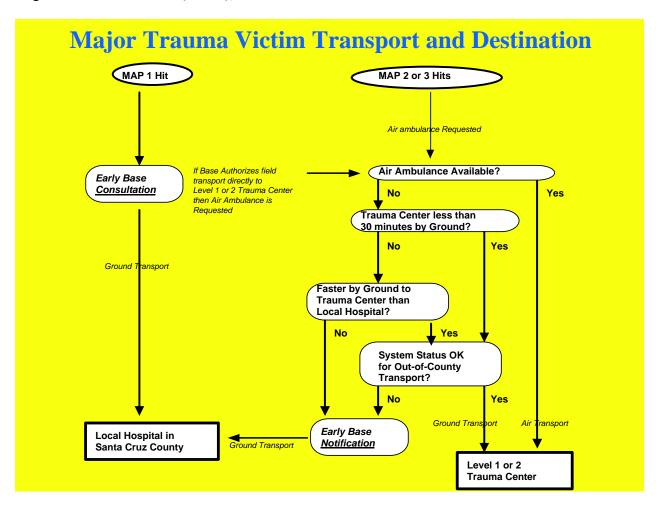


### Trauma Triage

All three counties in the Monterey Bay Area use similar trauma triage criteria. In Santa Cruz County we have followed the guidance of the American College of Surgeons (ACS) in our approach to the trauma victim, i.e. that all Major Trauma Victims need to be rapidly transported to the most appropriate hospital capable of managing the needs of the victim. In order to reach this goal of rapid transport to the most appropriate hospital we have used a prehospital 'trauma triage' tool, called MAP scoring since May 1996. Over 500 EMT-I and EMT-Paramedic responders have been trained in the use of this tool. In late 2003, updated MAP training was provided to all Santa Cruz County paramedics and EMTs. This tool has been designed to guide field personnel in their assessment of trauma victims so that the victim's injuries can be sorted into Major or Minor trauma. In general terms, any patient with 2 or 3 'hits' on the MAP score is considered a Major Trauma Victim (MTV). However, in the case of a "minor" trauma victim who has only 1 'hit' on the MAP score, the Base Hospital physician, during the paramedic's call to the Base Hospital, may use his/her judgment to override the field MAP score and categorize the victim as having sustained Major Trauma based upon the paramedic's description of the victim.

EMS Trauma Triag	e Scoresheet – M A P Criteria
Please place an ✓or an X next to each applicable criteria.	This form must be completed for all major trauma cases.
(M)echanism of injury	
High Impact =====	====→ Specific High Impact Criteria
Gunshot Wound	1. Ejection of Patient
Stab Type Wound	2. Roll-Over
Fall >15 feet	3. Fatality in Same Vehicle
Submersion Injury (for peds only)	4. Intrusion of MV into pass compartmen
	<ul><li>5. Extrication over 20 min.</li><li>6. Pedestrian hit at 20mph or more</li></ul>
	7. Other:
(A)natomic Injury(ies)	
Significant Penetrating Injury	
Significant Blunt Injury	
Burns ====	Specific Burn Criteria
Neuro Injury==>Specific Neuro Injury  1. Sensory Loss	1. >10% Body in Child <1yr 2. >15% Body in all others
2. Motor Deficit	3. Burns to Face/Mouth/Throat
3. Paralysis	4. Singed Nasal Hair
	5. Respiratory Distress/Cough
	6. Deep Burns to Hands/Feet/Perineum
(P)hysiologic Criteria	
Glascow Coma Score <=10	
Inadequate Perfusion	
Respiratory Distress Unable to Determine Physiology (Pediatric	c <=5yrs only)
Other Criteria	
Base Hospital Physician Judgment	
Patient "In-extremis"	

As soon as a person is determined to be a Major Trauma Victim (MTV), either by MAP scoring or Base Hospital physician judgment, then a series of actions occur. In general, the field personnel may transport the MTV by ground ambulance (depending on circumstance/time/distance) or activate a helicopter in order to rapidly transport the MTV to the most appropriate hospital capable of optimally managing the victim's injuries. Sometimes the most appropriate hospital is one of the two local community hospitals (Dominican Hospital or Watsonville Community Hospital), but most often the MTV is transported to one of the three designated Trauma Centers in Santa Clara County (Stanford University Hospital {SUH}, Santa Clara Valley Medical Center {VMC}, Regional Medical Center {RMC}).



### Analysis of Trauma Data

In 2006, there were 2,868 trauma victims transported to acute care hospitals by the EMS system. The vast majority of these patients (90%) stayed in Santa Cruz County (2,563), and 10%(297) were transported to Santa Clara County Trauma Centers. The distribution

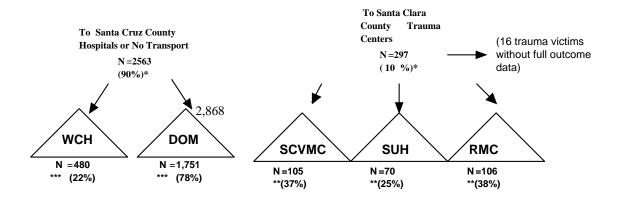
of trauma transports within Santa Cruz County was 1,751 patients to Dominican Santa Cruz Hospital (78%) and 480 patients to Watsonville Community Hospital (22%).

Santa Cruz EMS <u>Trauma Victim</u> <u>Contacts</u> (Jan1,2006-Dec 31, 2006

N=2,860

### **Destinations**

note: 332 non-transports(AMA, RAS, Death Determined in Field)



- \* Percentages based on total unique trauma victim contacts Santa Cruz County EMS
- \*\* Percentages based on total field<u>trauma victims transported to Santa Clara County TCs</u> with full outcome data
- \*\*\*Percentages based on total field trauma victims transported to Santa Cruz County
  Hospitals

### Overtriage and Undertriage:

### **Overtriage to Trauma Centers**

Of concern in any trauma program are the rates of <u>overtriage</u> and <u>undertriage</u>. Briefly, overtriage measures the rate at which patients are field triaged as Major Trauma Victims (MTVs), but are subsequently found to have only <u>minor trauma</u> once evaluated at the hospital. In trauma care, it is known that in order not to miss cases of significant trauma there has to be a certain overtriage rate. That "acceptable" rate has been established at between 30-50%. Of course, the lowest overtriage rate possible is always the goal, but it has been shown that if the overtriage rate is too low, then there is an unacceptably high rate of "undertriage", meaning that the field personnel did not identify victims who later proved to have major injuries. We have studied the <u>overtriage</u> rate for trauma victims transported to Santa Clara County Trauma Centers since 1996 and have detailed the data including Trauma Center outcome reports on 1145 trauma victims for 92 months. The Trauma Centers' outcome data has proved invaluable in this analysis. The overtriage rate has varied between 17% and 32%. - in general, a rate lower than the 30-50% which most trauma experts consider reasonable for an optimal trauma system. For the year 2006, our

data from the Trauma Centers showed an overtriage rate of 32%. <u>Consensus at the</u> Trauma Review was that the overtriage rate remains within the acceptable range.

Last year, the Stanford University Trauma service reviewed our data and presented their analysis at a national forum - the **American Association for the Surgery of Trauma** Annual Meeting in September 2006. In addition, a paper describing our triage system will be published this year in the journal, **Prehospital Care**. The following matrices are used to evaluate our overtriage rate:

### **Transports to Trauma Centers in 2006**

2006 Fiel	d Trauma Transports to	Trauma Centers(1/1	/06 - 12/31/06	)						
		,								
Data:										
281	Total EMS Trauma Patients T	ransported to Trauma Ce	nters (full outcom	e data)						
	Total Major Trauma Victims*	landported to Tradina Co	Thoro (ruii outooiii							
	Total Minor MAP score patien	ts**								
	Total Major Trauma Victims(M		vely classified a	s Major Trauma F	Patients***					
8	Total Minor MAP score patien	s and retrospectively	classified as Mi	nor Trauma Patie	ents					
86	Major MAP score patients re	trospectively classified	as Minor Trauma	Patients						
8	Minor MAP score patients re	trospectively classified	as Major Trauma	Victims(MTV)	•					
Undertria	age and Overtriage Matri	ι		1						
	Major Trauma Pts	Minor Trauma Pts								
MTV	17	9 86	265	total MTV population(179 were Major Trauma Patients, 86 had Minor Trauma)						
Minor MAP										
	18	94	281	281 total MAP score population						
Undertria	age and Overtriage Resu	ts								
	Ĭ		Numerator	Denominator	Result					
False negat	negatives(Undertriage Rate) 8 187 4% of Major Trauma Patients were NOT predicted by a Major MAP sc					a Major MAP sco	ore			
	ves(Overtriage Rate)		86	265	32%	of MTVs found t	o have only Mino	r Trauma		
Predictive v	alue of a Minor MAP score		8	16	50%					
Predictive v	alue of a Major MAP score		179	265	68%					
	uma Victim means the patient m				MD Order:(M)ech		y, or (P)hysiology	!		
**Minor MAP score means the patient meets 1 or 0 criteria without BASE MD Order :(M)echanism, (A)natomy, or (P)hysiology										
***Major Trauma Patient is retrospectively defined by the American College of Surgeons, 1998 - "A retrospective definition of major trauma includes all patients										
admitted to the hospital with ICD-9-CM diagnoses of 800.00 through 959.9 as a result of an acute traumatic event and one or more of the following:										
1. Transfer to or from another acute care facility(including patients who are transferred for evaluation but are not admitted as inpatients)										
<ol><li>Admissio</li></ol>										
3. Hospitalization for 24 hours or more										
4. Death				1						

### **Transports to Trauma Centers over 92 Months**

92 Month	s of Field Trauma Transpo	orts to Trauma Cei	nters(5/1/96-4	/30/97, 5/1/98	-12/31/98,1/1/	00-12/31/00, 1	/1/02-12/31/06	5)			
Data:											
1145	Total EMS Trauma Patients Tran	nsported to Trauma Ce	nters (full outcom	e data)							
1059	Total Major Trauma Victims*	ľ									
86	Total Minor MAP score patients*	*									
784	Total Major Trauma Victims(MT\	/s) and retrospecti	vely classified as	s Major Trauma I	Patients***						
32	Total Minor MAP score patients	and retrospectively	classified as Mi	nor Trauma Patie	ents						
275	Major MAP score patients retr	ospectively classified	as Minor Trauma	a Patients							
54	Minor MAP score patients retre	ospectively classified	as Major Trauma	Victims(MTV)	•						
Undertria	ge and Overtriage Matrix										
	Major Trauma Pts	Minor Trauma Pts									
MTV	784	275	1059	total MTV popul	ation(784 were M	lajor Trauma Pat	ients, 275 had Mi	nor Trauma)	•		
Minor MAP	54	32	86	total Minor MAF	population(54 w	ere Major Traum	a Patients, 32 had	d Minor Trauma)			
	838	307	1145	total MAP score	population						
Undertria	ge and Overtriage Results	3									
			Numerator	Denominator	Result						
False negati	ives(Undertriage Rate)		54	838	6%	% of Major Trauma Patients were NOT predicted by a Major MAP score					
False positiv	ves(Overtriage Rate)		275	1059	26%	6% of MTVs found to have only Minor Trauma					
Predictive va	alue of a Minor MAP score		32	86	37%						
Predictive va	alue of a Major MAP score		784	1059	74%						
* Major Trau	ıma Victim means the patient mee	ets 2 or more criter	ia or 0/ 1 crite	ria plus BASE	MD Order: (M)ech	anism, (A)natom	y, or (P)hysiology	1			
**Minor MAP score means the patient meets 1 or 0 criteria without BASE MD Order :(M)echanism, (A)natomy, or (P)hysiology											
***Major Tra	iuma Patient is retrospectively def	ined by the American (	College of Surgeo	ns, 1998 - "A re	trospective definit	ion of major trau	ma includes all pa	atients			
admitted to the hospital with ICD-9-CM diagnoses of 800.00 through 959.9 as a result of an acute traumatic event and one or more of the following:											
1. Transfer to or from another acute care facility(including patients who are transferred for evaluation but are not admitted as inpatients)											
<ol><li>Admission</li></ol>	n to an ICU										
	ation for 24 hours or more										
4. Death											

### **Undertriage to Dominican Hospital**

In order to study <u>undertriage</u> for the year 2006 we had good quality outcome data from Dominican Hospital. In summary, there were 1,751 EMS trauma transports to Dominican, of which 79 were admitted to the hospital. There were 36 patients admitted who had 0 'hits' on their MAP triage score and there were 23 patients admitted who had 1 'hit' on their MAP triage score. Thus, using the ACS criteria, these were 59 trauma victims who were <u>undertriaged</u> as minor when in fact they were major.

Dominican admitted 20 Major Trauma Victims (MTVs with 2 or 3 MAP 'hits'). The reasons why these MTVs were not transported to a Trauma Center are as follows:

Inclement weather (helicopter unable to fly) 6 times
Base Physician Order 7 times
Patient "In-Extremis" 4 times
Unknown 3 times

A more detailed data analysis follows:

### DSCH Data Analysis 2006 Trauma Transports/Admissions from EMS (Outcome Data as Reported by DSCH)

	Trauma Transports to I Trauma Admissions fro 0 Hit Admissions 1 Hit Admissions 2 Hit Admissions 3 Hit Admissions		s (with ou	itcome data)	1751 79
2 Hit I	MAP Transported and a	Admitted to I	SCH (N	=11) – reasons	whv
	No Helo (Weather)	1		11) 10000110	
	Base MD Decision	6			
	Unknown	3			
	In-Extremis	1			
	Total	11			
2 Hit I	MAP Discharge Status	(N=11)			
	Home from Hospital	8		73%	
	Expired	2		18%	
	Unknown	1		9%	
3 Hit I	MAP Transported and A	Admitted to D	SCH (N	=9) – reasons v	vhy
	In-Extremis	3	`	,	,
	No Helo (Weather)	5			
	Base MD Decision	1			
	Total	09			
3 Hit I	Discharge Status	(N=9)			
2 1110 1	Home from Hospital	(- , ))	5	56%	
	Transfer to Trauma C	lenter	1	11%	
	Rehab (GSW to head		_	11%	
	Expired (GSW prono	1 0	_	11%	
	Unknown (Burns -no			11%	
		0	,		

### **Questions raised at Forum regarding Overtriage and Undertriage**

What has been our historical Overtriage Rate?

1997-2000	18%
2002	23%
2004	32%
2005	28%
2006	32%

How do we explain our Overtriage Rate?

Q: Are too many "1" Hit MAP trauma victims with only minor injuries are being sent to Trauma Centers?

A: In 2006 there were 59 patients with "1" Hit MAP scores transported to trauma centers compared with 210 patients with "2" or "3" Hits MAP scores. The overtriage rate of the "1" Hit MAP group was 47% compared with the "2" or "3" MAP Hits group who had an overtriage rate of 28%.

Q: "1" Hit MAP trauma victims who are transported to Trauma Centers need a specific order from the local Base Physician - are the paramedics following this policy?

A: In 2006, 46 had a Base Physician Order (78%) while 13 had no Base Physician Order (22%).

Q: Is the overtriage rate higher in "1" Hit MAP patients who are transported without a Base Physician Order?

A: The 46 patients transported to Trauma Centers with a Base Physician Order had an overtriage rate of 46% whereas the 13 patients transported without an order had an overtriage rate of 54%.

Q: Has there been an increase in percentage of "1" Hit MAP trauma victims being transported to Trauma Centers over the past 5 years?

A: Our data shows that the percentage of single hit MAP cases transported to Trauma Centers compared to all transports to Trauma Centers has varied between 15% and 21%.

	"1" Hit MAP to Trauma	%
Year	Centers (% of Transports)	Overtriage
2002	15	36
2003	20	43
2004	20	39
2005	16	38
2006	21	47

#### Discussion:

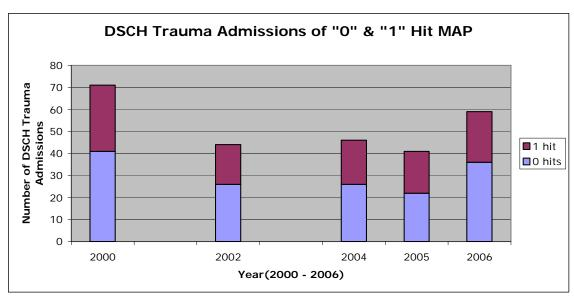
As described earlier in this report, in Santa Cruz County we have developed triage policies which define Major Trauma Victims as patients who have "2" or "3" Hits on the MAP score and under most conditions they are to be transported directly from the field to a Trauma Center. However, we leave some discretion for the Base Physician to authorize a "1" Hit patient to be transported to a Trauma Center. In evaluating overtriage, we wondered if these single hit patients (21% of all our Trauma Center transports) contributed disproportionately to our overtriage rate. It doesn't appear that we transported a significantly larger proportion of "1" Hit MAP patients in 2006 than in previous years. However the"1" Hit MAP patients were overtriaged at a higher rate than in previous years (47% in 2006 vs. average of 39% in 2002-2005). And it also is true that the "1" Hit MAP patients transported to Trauma Centers had a significantly higher overtriage rate compared to the "2" & "3" Hit patient (47% vs. 28%). It makes very little difference in the "1" Hit MAP overtriage rate whether or not a Base Physician has ordered the transport (overtriage of 46% with an order vs. 54% without). However, we do have a policy compliance issue when single hit patients are being transported to Trauma Centers without Base Physician authorization (22% had no order). Likewise we have a policy compliance problem when we transport patients directly to Trauma Centers who have no hits on the MAP trauma score (there were 12 such patients in 2006, 9 of which actually had a Base Physician Order to transport to a Trauma Center.) Those 12 patients had an overtriage rate of 50%. In summary, the data supports the contention that patients with "0" or "1" MAP Triage hits do contribute disproportionately to overtriage.

- Management:
- 1) Policy issue We need to investigate why medics are triaging zero or single hit MAP patients to Trauma Centers without base station authorization.
- 2) Clinical issue We need to evaluate the Base Physician judgment on these cases so that we can better understand the rationale for the transport decision.

### **Undertriage Issues:**

Q: Is there a trend towards more "0" or "1" Hit MAP patients requiring admission to Dominican Hospital (undertriage)?

A: Although "1" Hit MAP patients admitted to the hospital has remained low (23 out of 250 "1" Hit MAP patients transported to Dominican in 2006) it should be noted that 36 trauma patients were admitted with no hits.



Year	Total	0 hits	1 hit
2000	71	41	30
2002	44	26	18
2004	46	26	20
2005	41	22	19
2006	59	36	23

## A review of the 36 "0" MAP Hit transports to DSCH in 2006 which required admission revealed:

Five (5) cases where medics errored by calling the case "medical" but were actually trauma.

Sixteen (16) cases of Fall<15', or height unknown

Five (5) cases of Assault

Three (3) Bicycle crashes

Three (3) Motor Vehicle Crashes

Four (4) Miscellaneous Injuries

Q: Why were 20 "2" & "3" Hit MAP patients transported to Dominican Hospital when the policy states direct transport from field to Trauma Centers? Could any of these cases be considered undertriage?

A: The analysis shows that for 6 patients there was no air ambulance available due to weather. An additional 4 patients were in-extremis, where policy demands transport to closest hospital. There was no reason given for 3 patients. 7 patients were transported to Dominican by a Base Physician order. The only cases that might qualify for undertriage would be the ones directed to Dominican Hospital by Base Physician Order.

#### Discussion:

The most important part of triage analysis involves determining where our MAP Triage fails in identifying major trauma patients in the field. The trauma literature occasionally references this type of analysis, but is seldom goes into much detail regarding its methodology. Prehospital assessment schemes are prone to two types of error: Operator Error - failure to apply the assessment tool as written in policy/protocol and Tool (MAP) Error - failure of the tool itself to discriminate between a major and minor trauma patient. I would suggest that for our analysis we go further and divide the "failure to apply" error into subgroups of Type *1 Error* - clinical evaluation failure to detect positive MAP criteria and *Type 2 Error* - failure to document on the MAP score sheet positive MAP criteria. In addition, our analysis should include what we have now come to call confounding issues which would impair the use of the MAP tool in the field. Finally, we need to review the hospital outcome data in order to see if there were any clinical consequences of the admission to a non-trauma center.

### **Types of Errors**

### Tool (MAP) Error:

Defined as appropriate use of the tool as written in protocol but failure of the MAP criteria to predict major trauma.

### **Operator Error**:

Type 1 Error: Defined as <u>clinical evaluation failure</u> to detect positive MAP criteria. Type 2 Error: Defined as <u>failure to document</u> on the MAP score sheet positive MAP criteria

**Confounding Issues Error:** Defined as the presence of comorbid factors such as advanced age, pre-existing disease, ETOH as a major complicating issue, situational scene factors such as the initial evaluation of patient taking place in a physician's office or at home or hours/miles away from the initial MVC, etc.

### Clinical Consequences (of undertriage)

Was the patient, in spite of 'undertriage', managed properly from a clinical viewpoint? For example: Was there an early call to the base station for advice or as an alert? Were there appropriate field interventions? Was there appropriate transport urgency? (by ground or air). In the case of "isolated neuro", was the patient transported to an appropriate facility? Was the hospital outcome clinically appropriate?

#### Helicopter Utilization and Trauma Center Destinations

For the year 2006, we evaluated 281 air transports to Trauma Centers with Trauma Center outcome reports. CalStar transported 185 trauma victims and LifeFlight transported 96.

The Trauma Center destinations were: Regional Medical Center (RMC) 106 MTVs, Santa Clara Valley Medical Center (VMC) 105 MTVs, and Stanford University Hospital (SUH) 70 MTVs.

Comparing air ambulance flight data to previous years, we are finding that there has been a steady increase in our **documentation** of flights as well as an increasing number. We attribute this increase primarily to our improved ability to capture full outcome data on

our Major Trauma Victims transported to trauma centers. We also believe that the paramedics have continued to improve their assessment skills by appropriately identifying the MTVs for transport to trauma centers.

<u>AIR AMBULANCE STATISTICS</u> (Based on 281 Confirmed Transports with Trauma Center Outcome Data)

CALSTAR Transported 185 Patients = 66% LIFEFLIGHT Transported 96 Patients = 34%

### TRAUMA CENTER DISTRIBUTION

VMC (Santa Clara Valley Medical Center) Received 105 Patients = 37% RMC (Regional Medical Center) Received 106 Patients = 38% SUH (Stanford University Hospital) Received 70 Patients = 25%

### HELICOPTER SERVICE PATIENT DESTINATIONS

CALSTAR (n=185) 71 patients to VMC = 39% 106 patients to RMC = 59%

4 patients to SUH = 2%

LIFEFLIGHT (n=96)

29 patients to VMC = 30% 0 patients to RMC = 0% 66 patients to SUH = 70 %

### Summary:

For the year 2006, Santa Cruz County EMS transported the vast majority of our trauma victims to our local hospitals. Our paramedics, using the trauma triage MAP tool, appropriately identified and called for transport of our **Major Trauma Victims** to the Level 1 and Level 2 Trauma Centers in Santa Clara County. Nevertheless, as outlined in the report, there are areas where we can improve, namely reducing the overtriage rate of "1 Hit MAP patients to trauma centers as well as reducing the number of patients with major injuries who are undertriaged in the field and subsequently transported to our local hospitals. These issues, among others will continue to challenge us to for the next years. The consensus of the CQI meeting was that Santa Cruz EMS continues to provide excellent oversight of our trauma system.